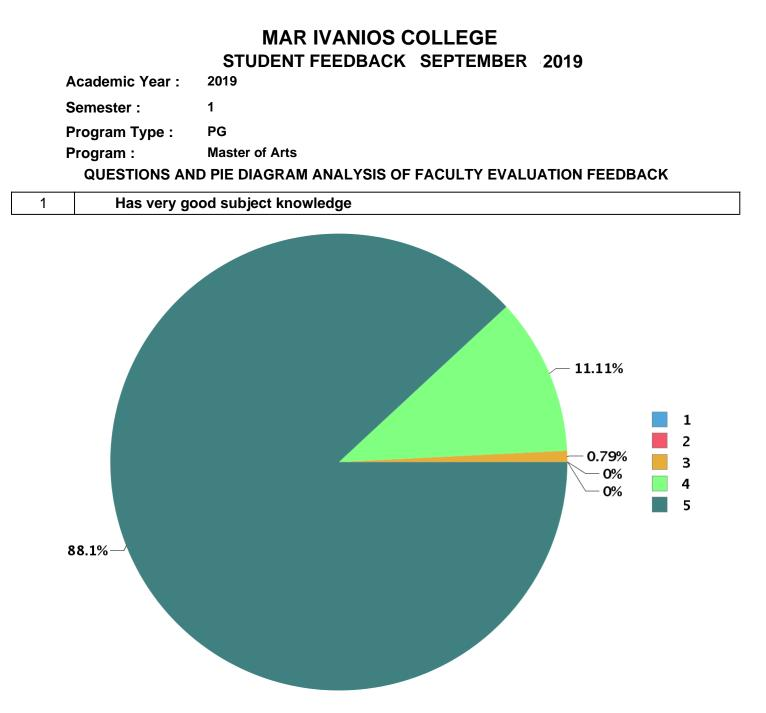
MAR IVANIOS COLLEGE (AUTONOMOUS)

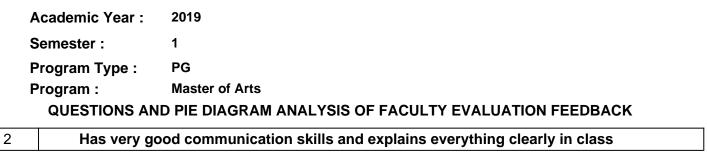
SATISFACTION SURVEY

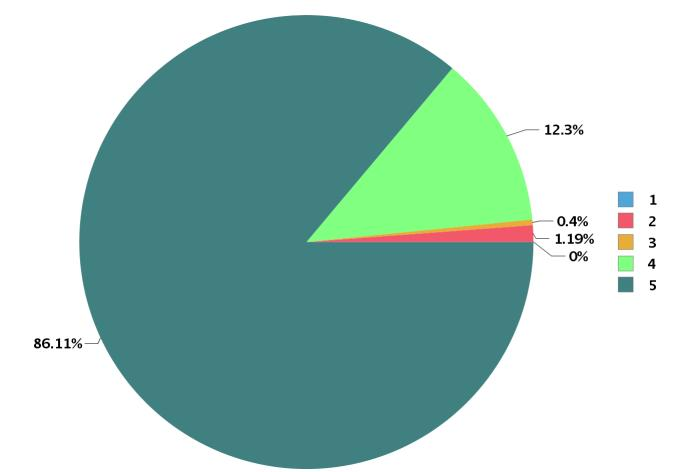
PG S1 2019-2020



Number Rating	Description	Rating Percentage
1	Strongly disagree	0.00
2	Disagree	0.00
3	Neither agree not disagree	0.79
4	Agree	11.11
5	Strongly agree	88.10

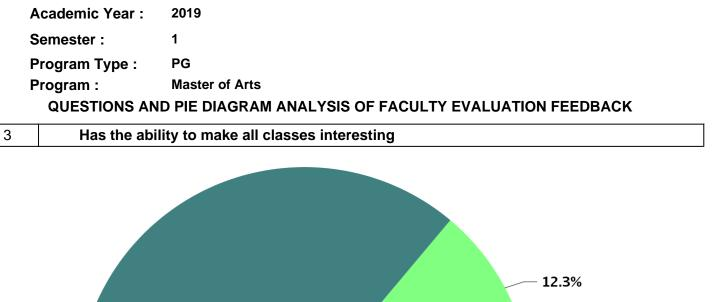
Total number of students participated : 38





Number Rating	Description	Rating Percentage
1	Strongly disagree	0.00
2	Disagree	1.19
3	Neither agree not disagree	0.40
4	Agree	12.30
5	Strongly agree	86.11

Total number of students participated : 38
--

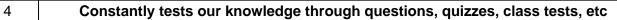


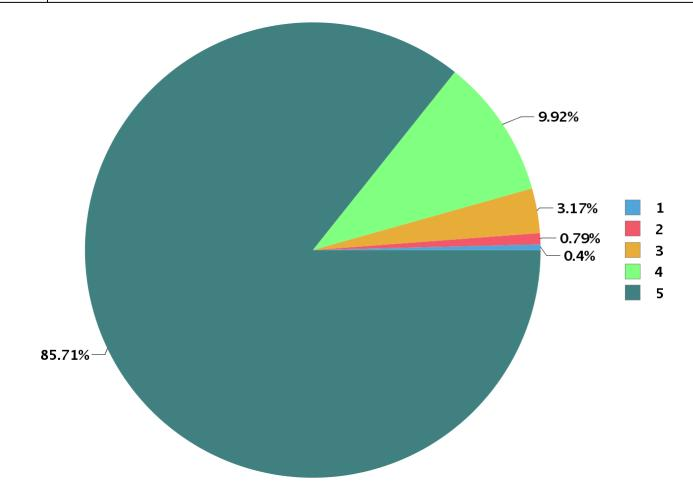


Number Rating	Description	Rating Percentage
1	Strongly disagree	0.00
2	Disagree	1.19
3	Neither agree not disagree	0.40
4	Agree	12.30
5	Strongly agree	86.11

|--|





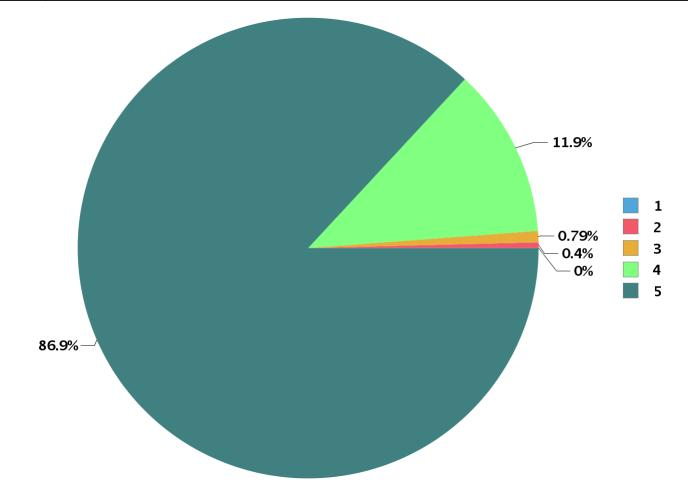


Number Rating	Description	Rating Percentage
1	Strongly disagree	0.40
2	Disagree	0.79
3	Neither agree not disagree	3.17
4	Agree	9.92
5	Strongly agree	85.71

Total number of students participated	: 38
---------------------------------------	------

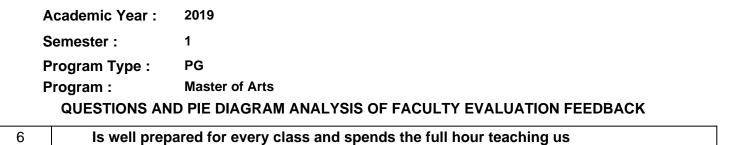
Academic Year :	2019
Semester :	1
Program Type :	PG
Program :	Master of Arts
QUESTIONS AN	D PIE DIAGRAM ANALYSIS OF FACULTY EVALUATION FEEDBACK

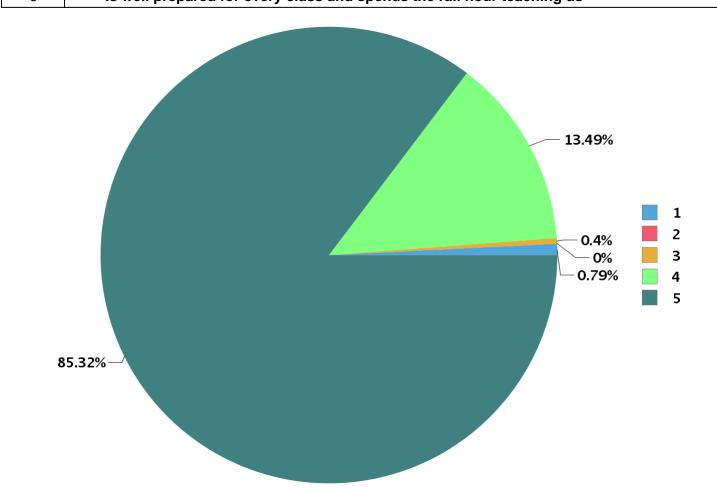




Number Rating	Description	Rating Percentage
1	Strongly disagree	0.00
2	Disagree	0.40
3	Neither agree not disagree	0.79
4	Agree	11.90
5	Strongly agree	86.90

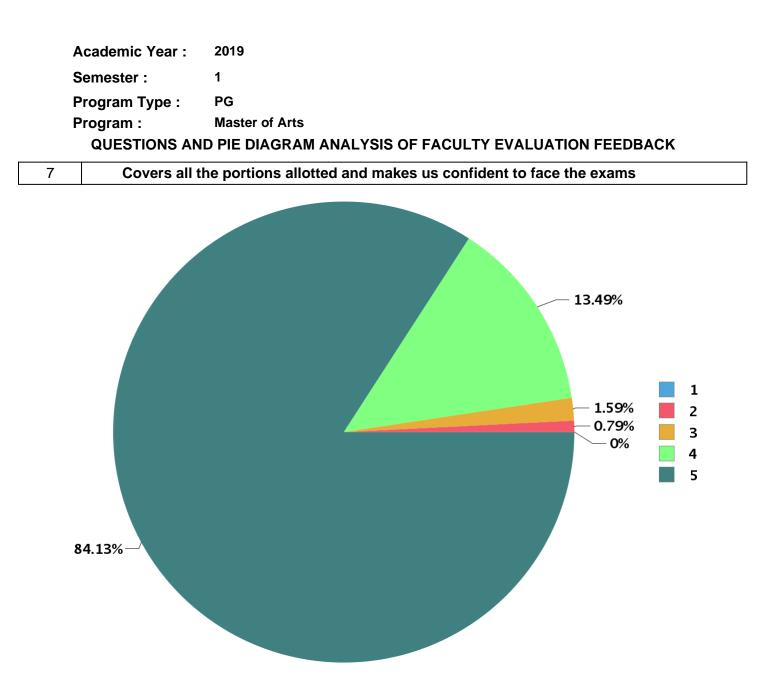
Total number of students participated :	38
---	----





Number Rating	Description	Rating Percentage
1	Strongly disagree	0.79
2	Disagree	0.00
3	Neither agree not disagree	0.40
4	Agree	13.49
5	Strongly agree	85.32

Total number of students participated	: 38
---------------------------------------	------

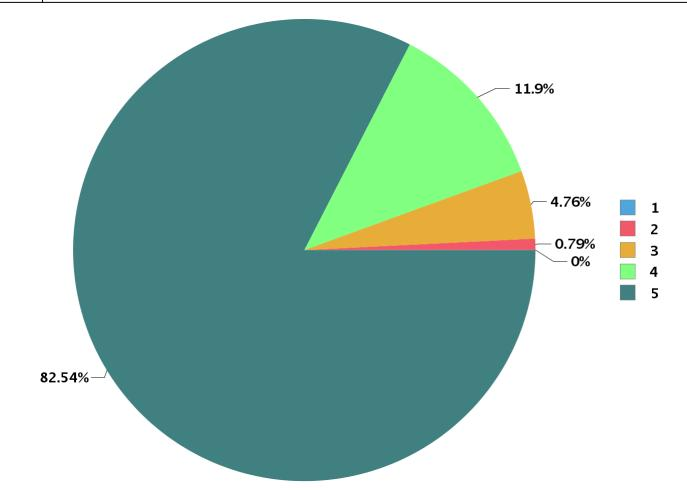


Number Rating	Description	Rating Percentage
1	Strongly disagree	0.00
2	Disagree	0.79
3	Neither agree not disagree	1.59
4	Agree	13.49
5	Strongly agree	84.13

Total number of students participated	: 38	
---------------------------------------	------	--

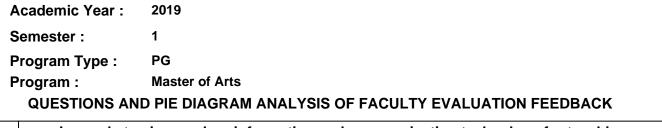
Academic Year :	2019
Semester :	1
Program Type :	PG
Program :	Master of Arts
QUESTIONS AN	D PIE DIAGRAM ANALYSIS OF FACULTY EVALUATION FEEDBACK

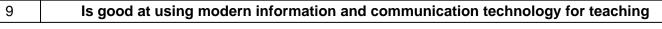
8 Evaluates our test papers and assignments very carefully and explains our marks to us

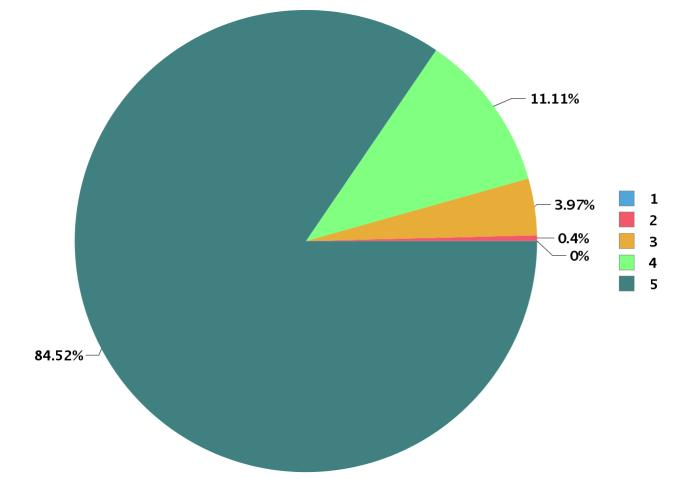


Number Rating	Description	Rating Percentage
1	Strongly disagree	0.00
2	Disagree	0.79
3	Neither agree not disagree	4.76
4	Agree	11.90
5	Strongly agree	82.54

umber of students participated : 38



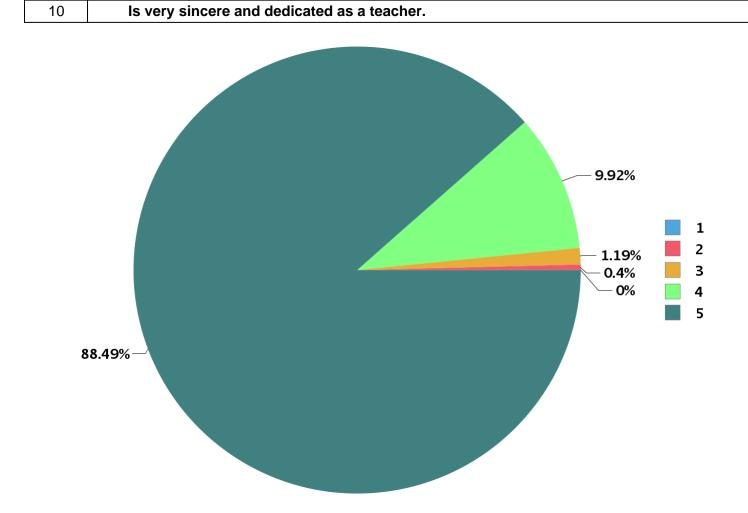




Number Rating	Description	Rating Percentage
1	Strongly disagree	0.00
2	Disagree	0.40
3	Neither agree not disagree	3.97
4	Agree	11.11
5	Strongly agree	84.52

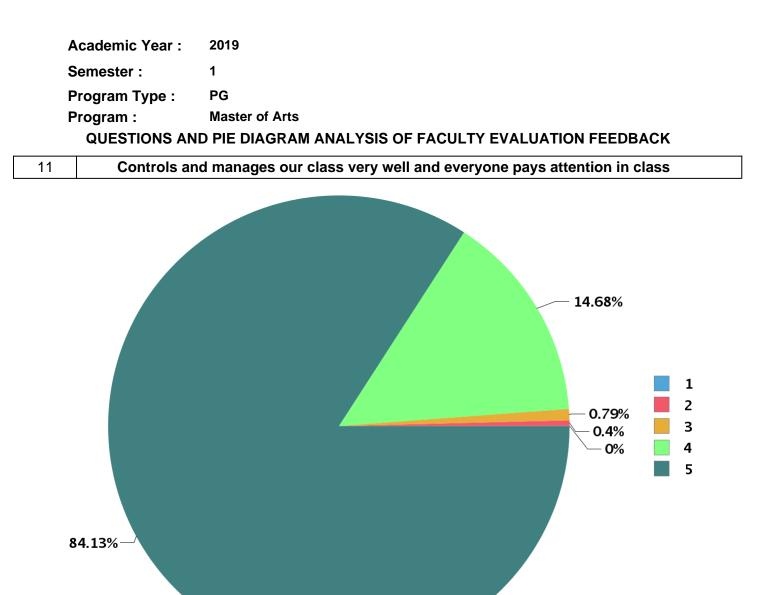
Total number of students participated	: 38
---------------------------------------	------

Academic Year :	2019
Semester :	1
Program Type :	PG
Program :	Master of Arts
QUESTIONS AN	D PIE DIAGRAM ANALYSIS OF FACULTY EVALUATION FEEDBACK



Number Rating	Description	Rating Percentage
1	Strongly disagree	0.00
2	Disagree	0.40
3	Neither agree not disagree	1.19
4	Agree	9.92
5	Strongly agree	88.49

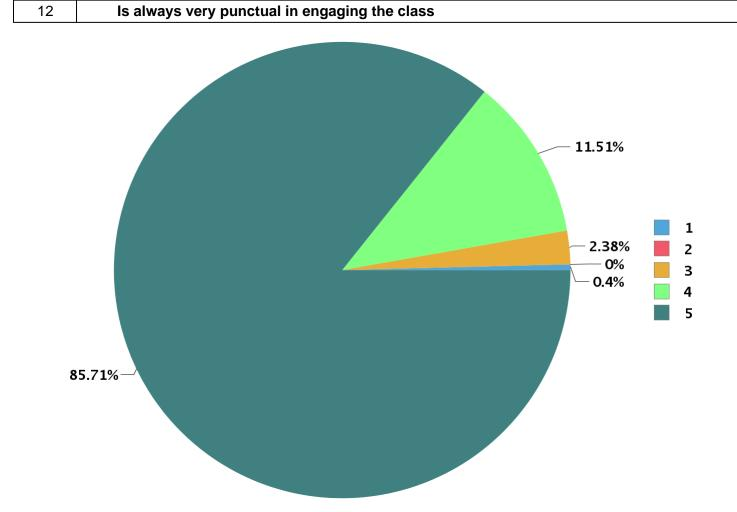
Total number of students participated	38
---------------------------------------	----



Number Rating	Description	Rating Percentage
1	Strongly disagree	0.00
2	Disagree	0.40
3	Neither agree not disagree	0.79
4	Agree	14.68
5	Strongly agree	84.13

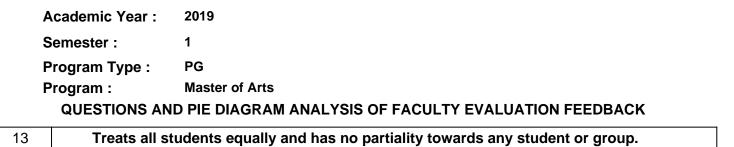
l otal number of students participated :
--

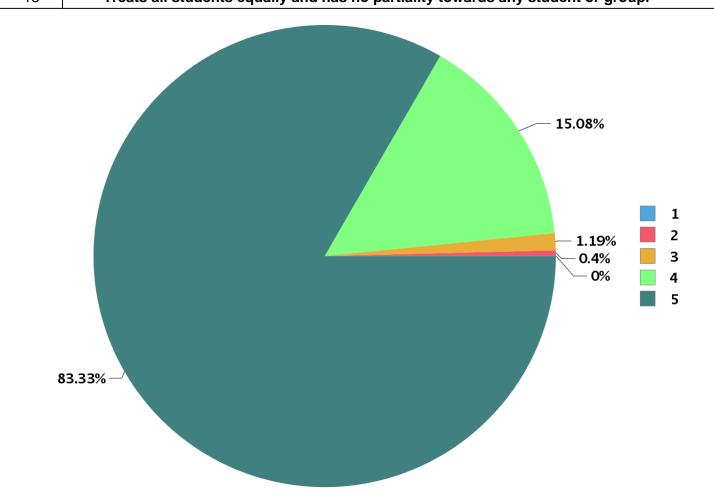




Number Rating	Description	Rating Percentage
1	Strongly disagree	0.40
2	Disagree	0.00
3	Neither agree not disagree	2.38
4	Agree	11.51
5	Strongly agree	85.71

Total number of students participated	: 38
---------------------------------------	------

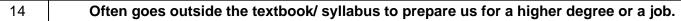


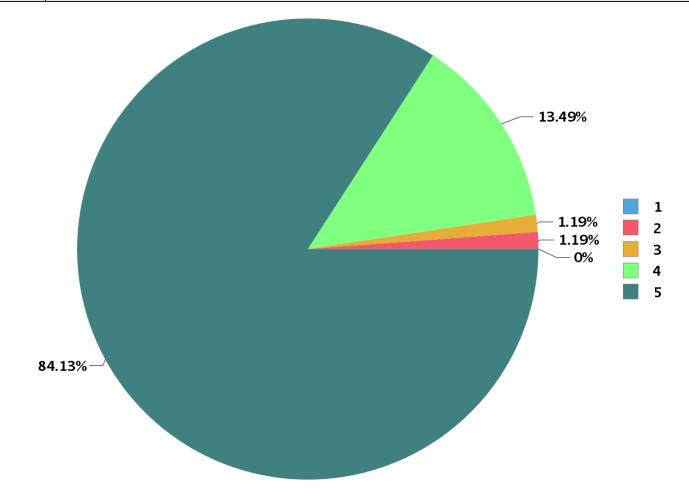


Number Rating	Description	Rating Percentage
1	Strongly disagree	0.00
2	Disagree	0.40
3	Neither agree not disagree	1.19
4	Agree	15.08
5	Strongly agree	83.33

I otal number of students participated :
--

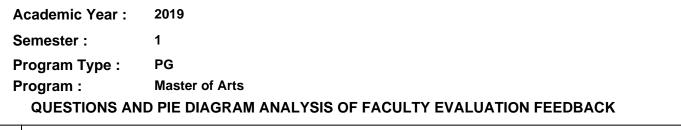


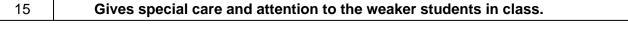


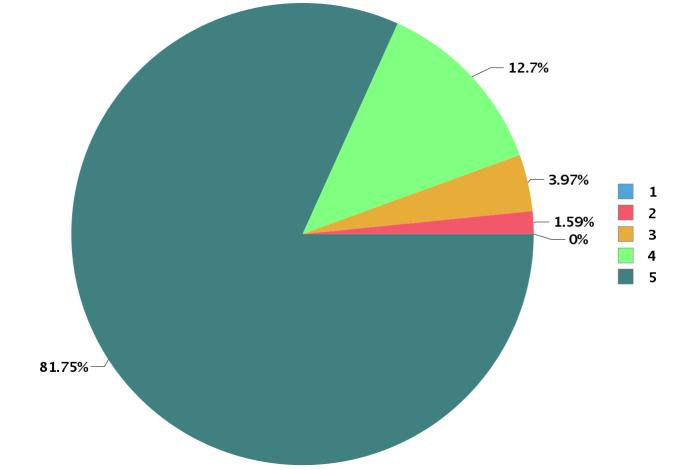


Number Rating	Description	Rating Percentage
1	Strongly disagree	0.00
2	Disagree	1.19
3	Neither agree not disagree	1.19
4	Agree	13.49
5	Strongly agree	84.13

Total number of students participated : 38
--

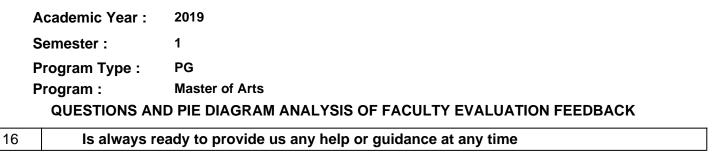


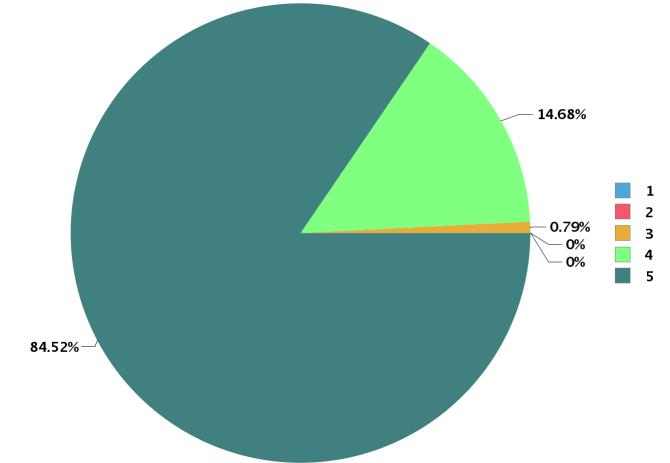




Number Rating	Description	Rating Percentage
1	Strongly disagree	0.00
2	Disagree	1.59
3	Neither agree not disagree	3.97
4	Agree	12.70
5	Strongly agree	81.75

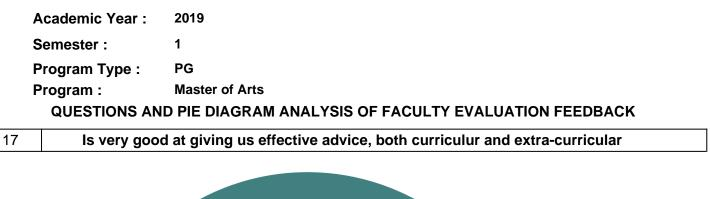
l otal number of students participated :
--

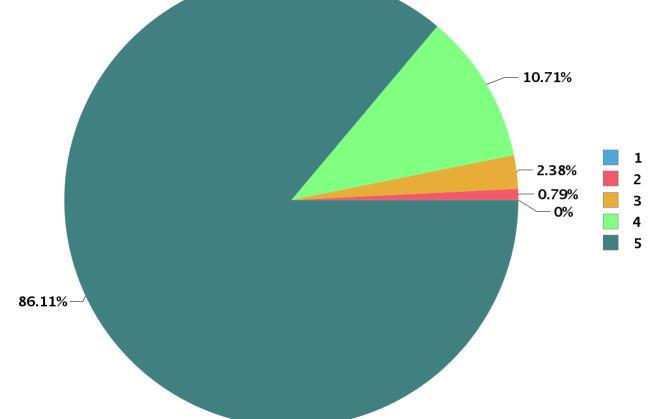




Number Rating	Description	Rating Percentage
1	Strongly disagree	0.00
2	Disagree	0.00
3	Neither agree not disagree	0.79
4	Agree	14.68
5	Strongly agree	84.52

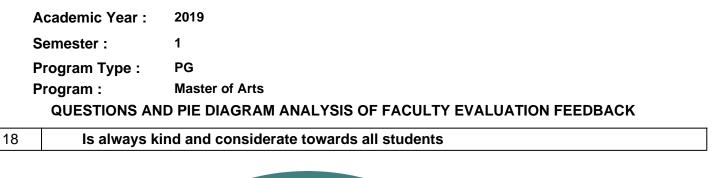
Total number of students participated :	38
---	----

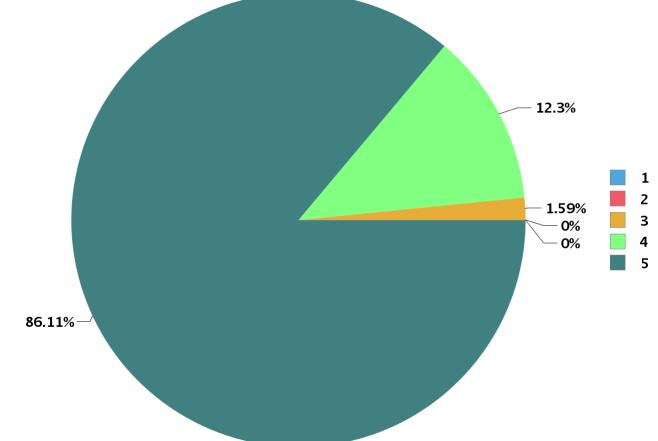




Number Rating	Description	Rating Percentage
1	Strongly disagree	0.00
2	Disagree	0.79
3	Neither agree not disagree	2.38
4	Agree	10.71
5	Strongly agree	86.11

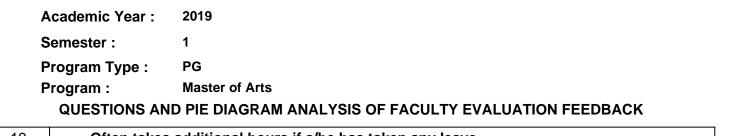
Total number of students participated : 38
--

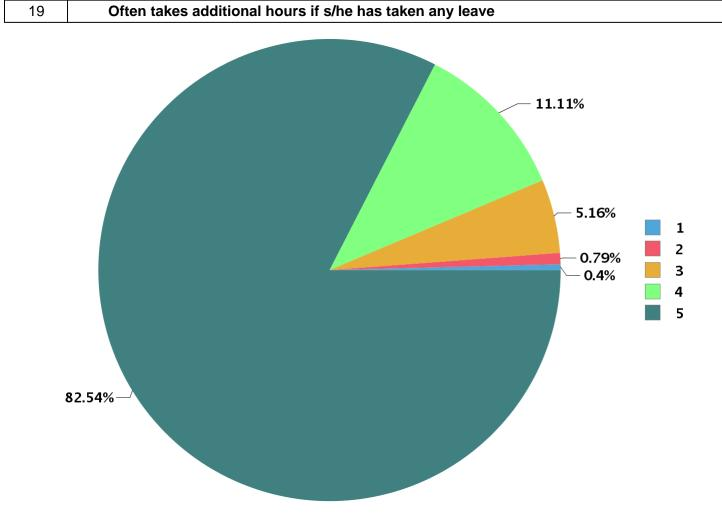




Number Rating	Description	Rating Percentage
1	Strongly disagree	0.00
2	Disagree	0.00
3	Neither agree not disagree	1.59
4	Agree	12.30
5	Strongly agree	86.11

I otal number of students participated :
--

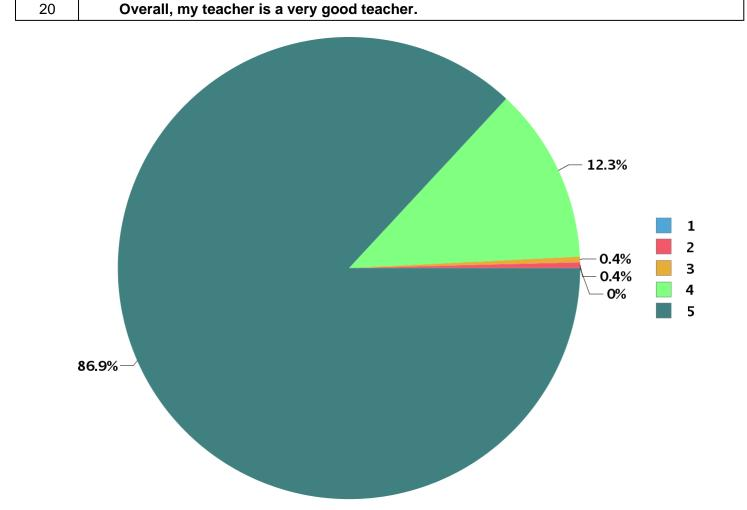




Number Rating	Description	Rating Percentage
1	Strongly disagree	0.40
2	Disagree	0.79
3	Neither agree not disagree	5.16
4	Agree	11.11
5	Strongly agree	82.54

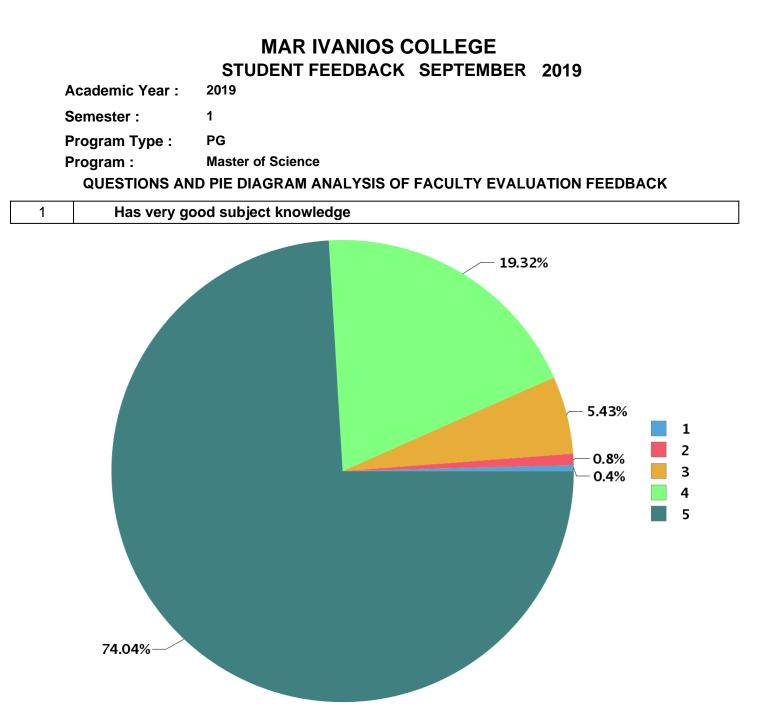
Total number of students participated	38
---------------------------------------	----





Number Rating	Description	Rating Percentage
1	Strongly disagree	0.00
2	Disagree	0.40
3	Neither agree not disagree	0.40
4	Agree	12.30
5	Strongly agree	86.90

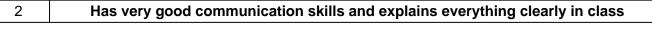
I otal number of students participated :
--

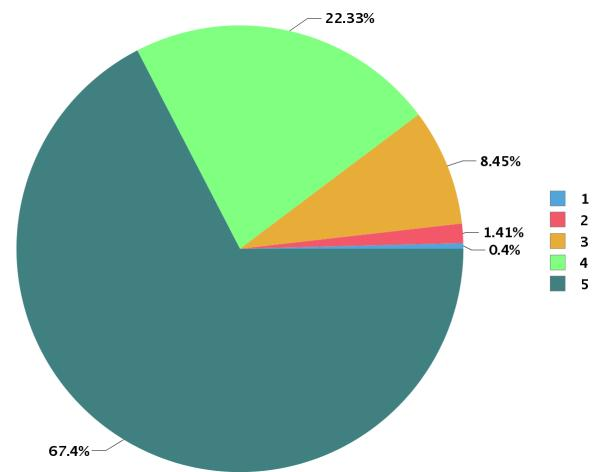


Number Rating	Description	Rating Percentage
1	Strongly disagree	0.40
2	Disagree	0.80
3	Neither agree not disagree	5.43
4	Agree	19.32
5	Strongly agree	74.04

Total number of students participated . 05		Total number of students participated :	65
--	--	---	----

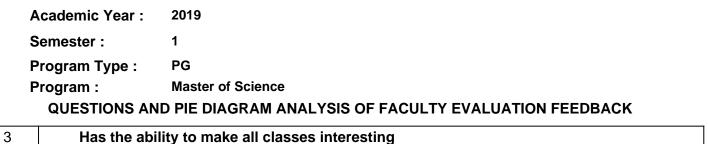


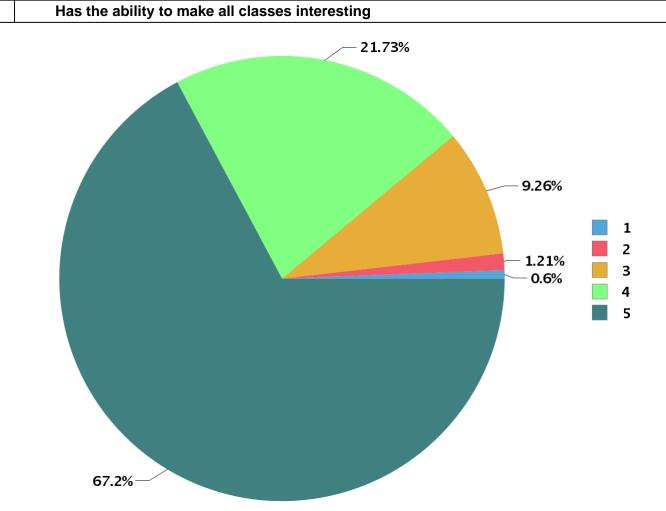




Number Rating	Description	Rating Percentage
1	Strongly disagree	0.40
2	Disagree	1.41
3	Neither agree not disagree	8.45
4	Agree	22.33
5	Strongly agree	67.40

Total number of students participated : 65
--



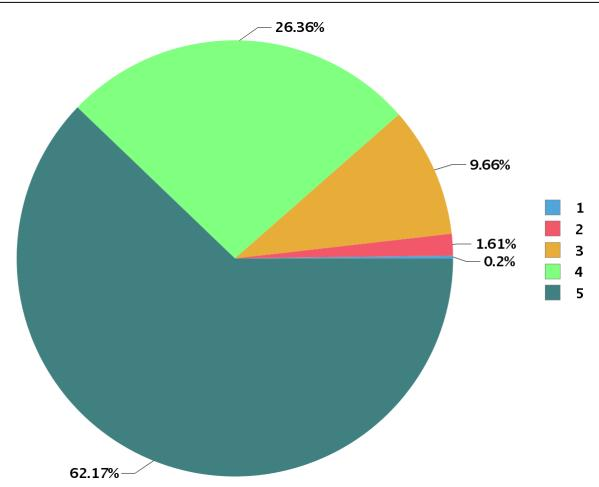


Number Rating	Description	Rating Percentage
1	Strongly disagree	0.60
2	Disagree	1.21
3	Neither agree not disagree	9.26
4	Agree	21.73
5	Strongly agree	67.20

Total number of students participated : 65
--



4 Constantly tests our knowledge through questions, quizzes, class tests, etc



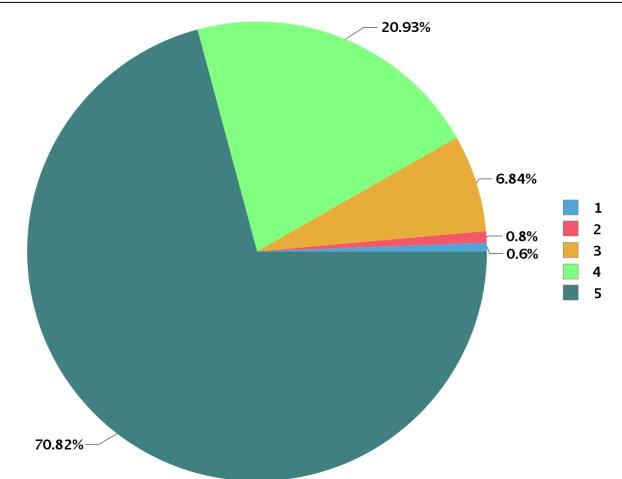
Number Rating	Description	Rating Percentage
1	Strongly disagree	0.20
2	Disagree	1.61
3	Neither agree not disagree	9.66
4	Agree	26.36
5	Strongly agree	62.17

Total number of students participated :	65
---	----



Encourages us to ask questions and clear our doubts in class and outside class

5

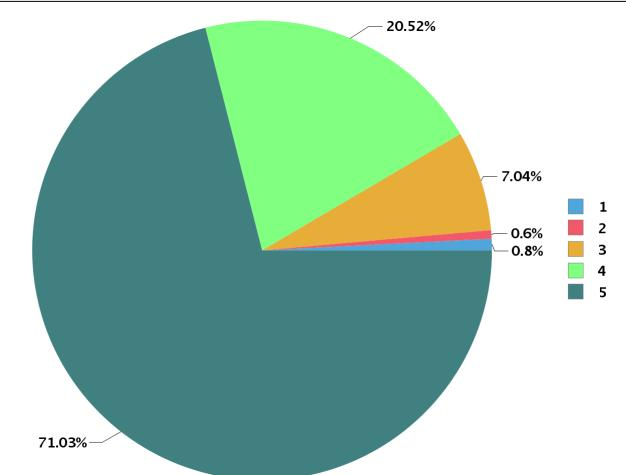


Number Rating	Description	Rating Percentage
1	Strongly disagree	0.60
2	Disagree	0.80
3	Neither agree not disagree	6.84
4	Agree	20.93
5	Strongly agree	70.82

Total number of students participated :	65
---	----

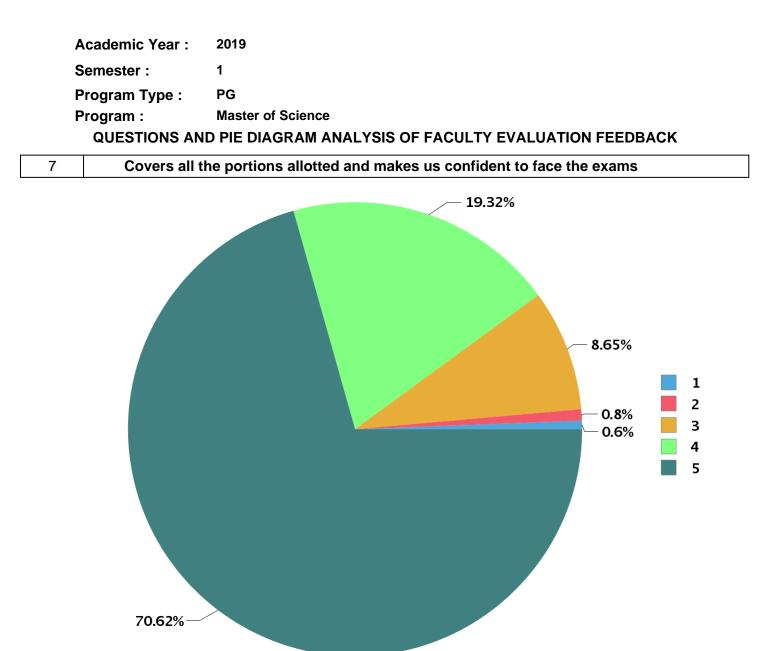


6 Is well prepared for every class and spends the full hour teaching us



Number Rating	Description	Rating Percentage
1	Strongly disagree	0.80
2	Disagree	0.60
3	Neither agree not disagree	7.04
4	Agree	20.52
5	Strongly agree	71.03

Total number of students participated	: 65	
---------------------------------------	------	--

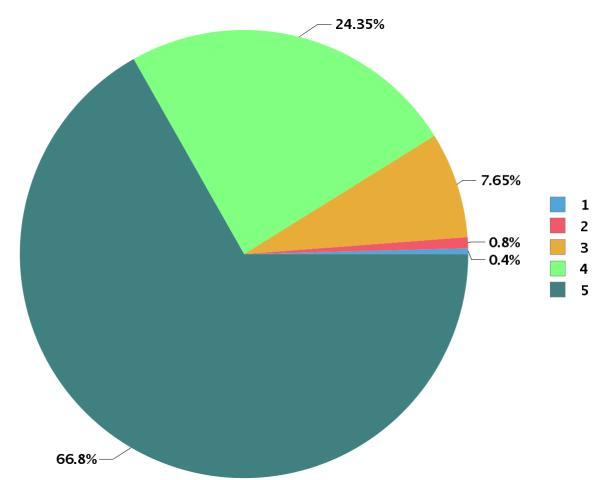


Number Rating	Description	Rating Percentage
1	Strongly disagree	0.60
2	Disagree	0.80
3	Neither agree not disagree	8.65
4	Agree	19.32
5	Strongly agree	70.62

ticipated : 65	Total number of students participated :
----------------	---

Academic Year :	2019
Semester :	1
Program Type :	PG
Program :	Master of Science
QUESTIONS AN	ID PIE DIAGRAM ANALYSIS OF FACULTY EVALUATION FEEDBACK



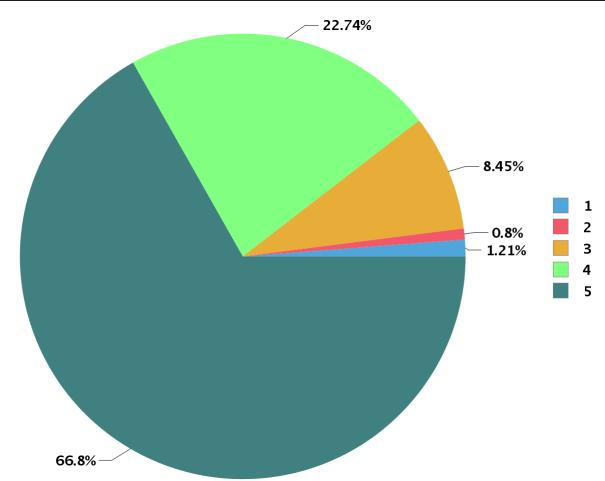


Number Rating	Description	Rating Percentage
1	Strongly disagree	0.40
2	Disagree	0.80
3	Neither agree not disagree	7.65
4	Agree	24.35
5	Strongly agree	66.80

Total number of students participated : 65	
--	--



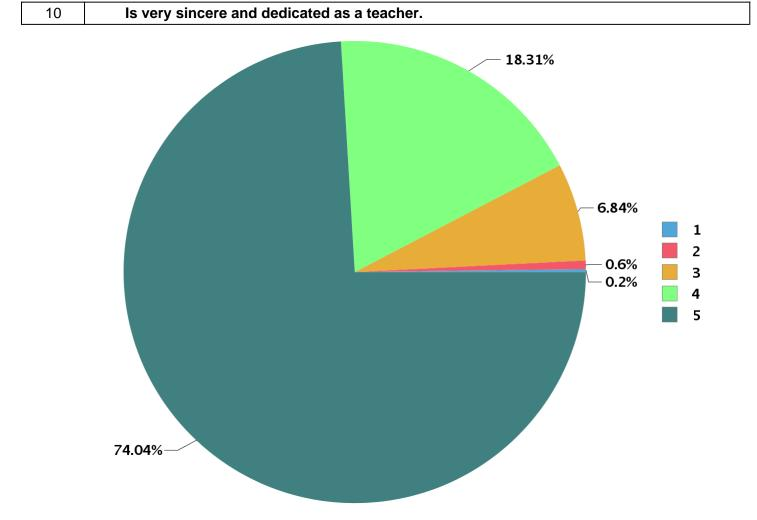




Number Rating	Description	Rating Percentage
1	Strongly disagree	1.21
2	Disagree	0.80
3	Neither agree not disagree	8.45
4	Agree	22.74
5	Strongly agree	66.80

Total number of students participated :	65
---	----

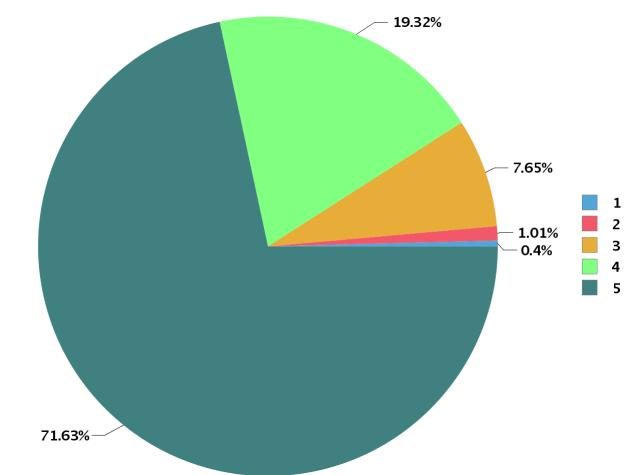




Number Rating	Description	Rating Percentage
1	Strongly disagree	0.20
2	Disagree	0.60
3	Neither agree not disagree	6.84
4	Agree	18.31
5	Strongly agree	74.04



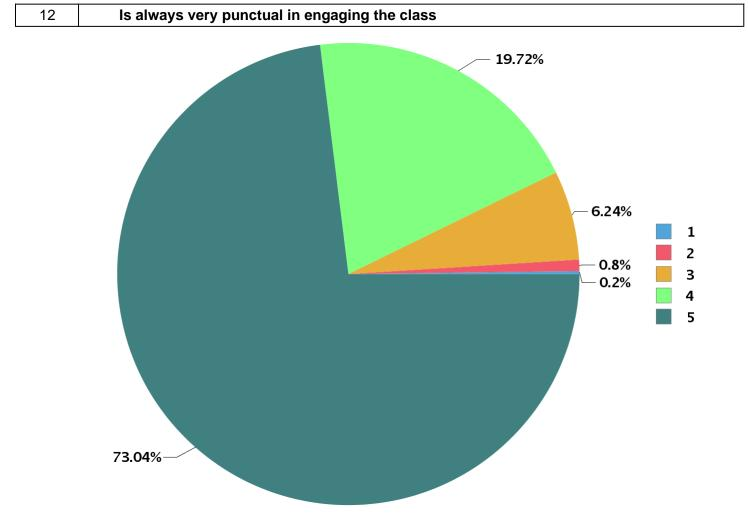




Number Rating	Description	Rating Percentage
1	Strongly disagree	0.40
2	Disagree	1.01
3	Neither agree not disagree	7.65
4	Agree	19.32
5	Strongly agree	71.63

Total number of students participated	: 65
---------------------------------------	------



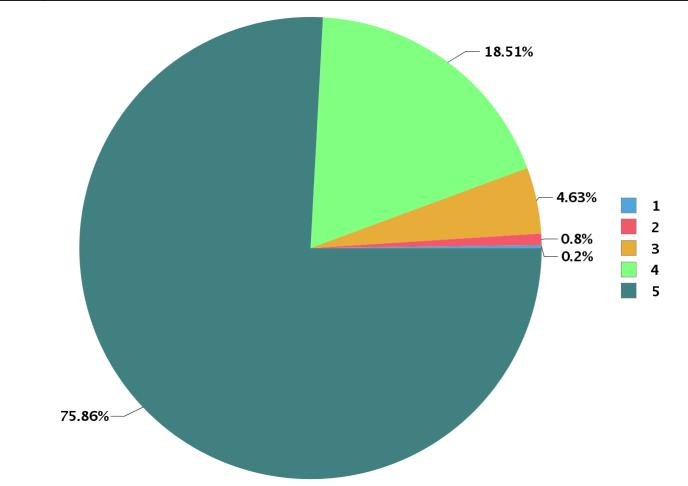


Number Rating	Description	Rating Percentage
1	Strongly disagree	0.20
2	Disagree	0.80
3	Neither agree not disagree	6.24
4	Agree	19.72
5	Strongly agree	73.04

Total number of students participated :	65
---	----

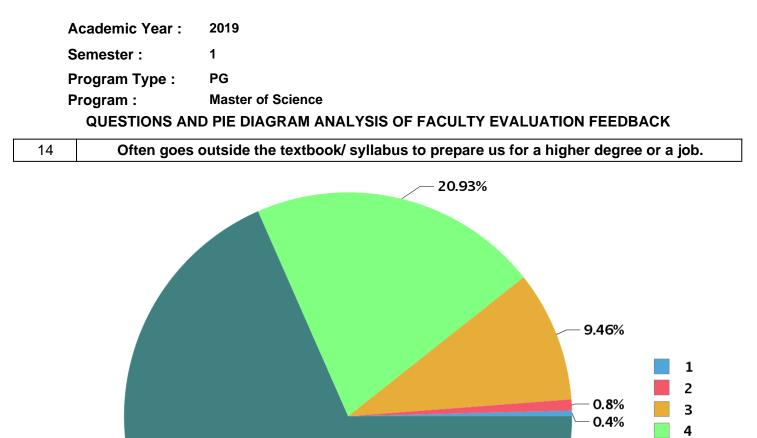






Number Rating	Description	Rating Percentage
1	Strongly disagree	0.20
2	Disagree	0.80
3	Neither agree not disagree	4.63
4	Agree	18.51
5	Strongly agree	75.86

Total number of students participated :	65
---	----

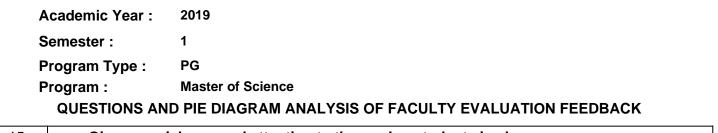


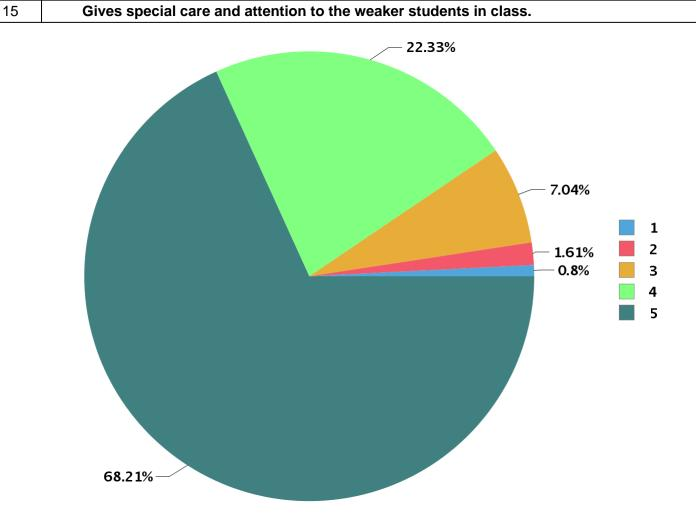
5

68.41%

Number Rating	Description	Rating Percentage
1	Strongly disagree	0.40
2	Disagree	0.80
3	Neither agree not disagree	9.46
4	Agree	20.93
5	Strongly agree	68.41

Total number of students participated :	65	
---	----	--

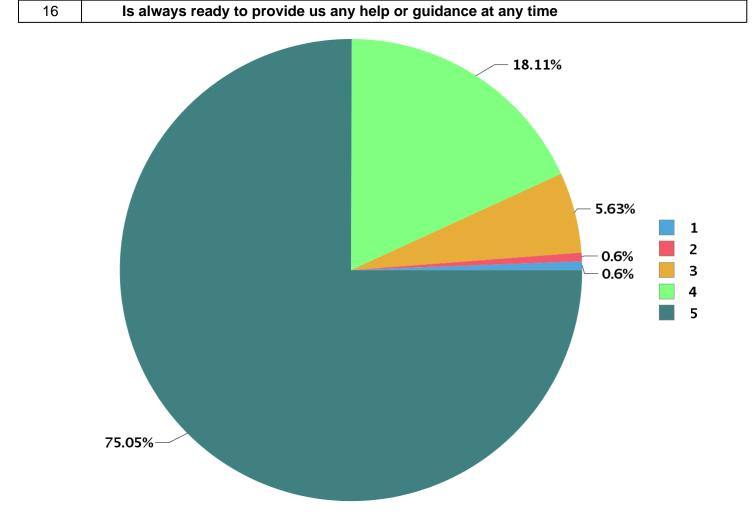




Number Rating	Description	Rating Percentage
1	Strongly disagree	0.80
2	Disagree	1.61
3	Neither agree not disagree	7.04
4	Agree	22.33
5	Strongly agree	68.21

Total number of students participated	65
---------------------------------------	----



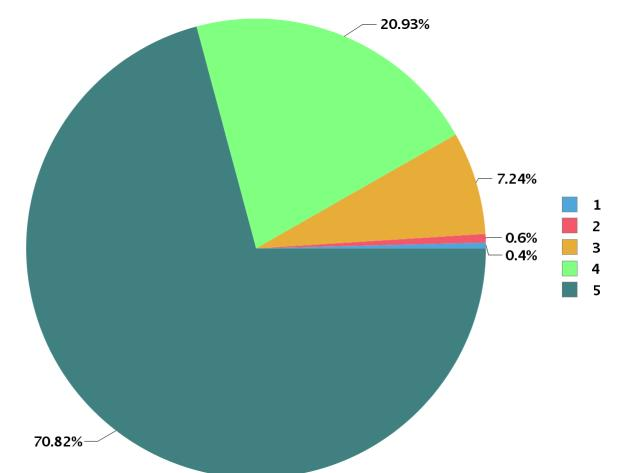


Number Rating	Description	Rating Percentage
1	Strongly disagree	0.60
2	Disagree	0.60
3	Neither agree not disagree	5.63
4	Agree	18.11
5	Strongly agree	75.05

Total number of students participated	65
---------------------------------------	----



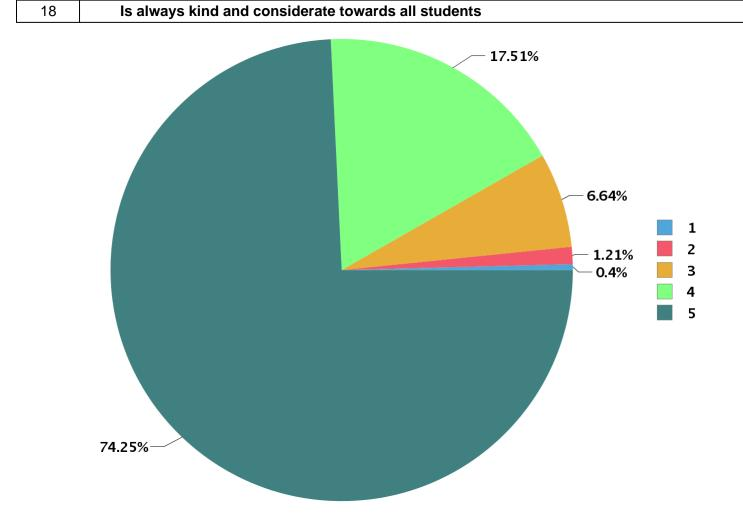




Number Rating	Description	Rating Percentage
1	Strongly disagree	0.40
2	Disagree	0.60
3	Neither agree not disagree	7.24
4	Agree	20.93
5	Strongly agree	70.82

Total number of students participated	: 65
---------------------------------------	------

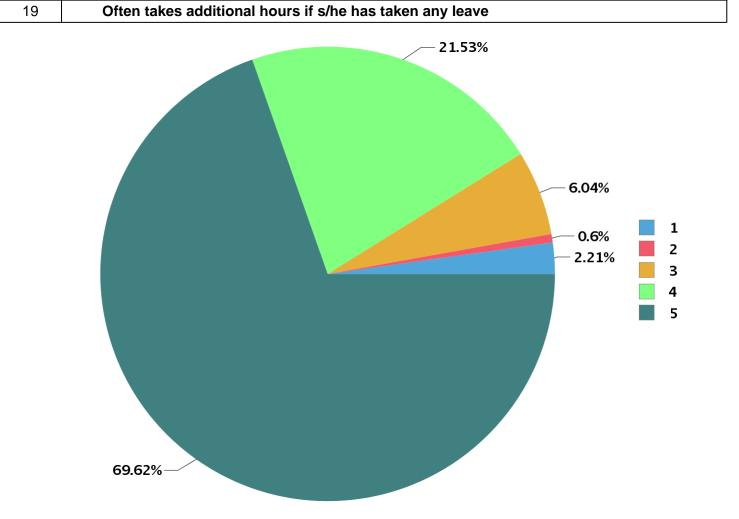




Number Rating	Description	Rating Percentage
1	Strongly disagree	0.40
2	Disagree	1.21
3	Neither agree not disagree	6.64
4	Agree	17.51
5	Strongly agree	74.25

Total number of students participated	: 65	
---------------------------------------	------	--

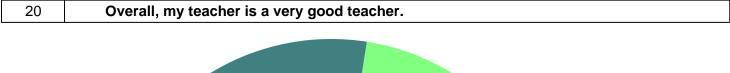


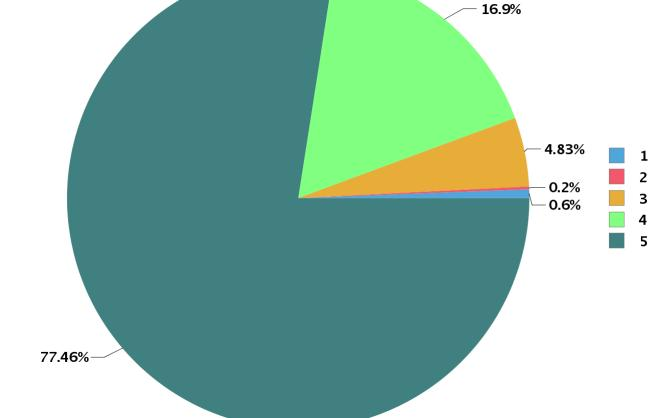


Number Rating	Description	Rating Percentage
1	Strongly disagree	2.21
2	Disagree	0.60
3	Neither agree not disagree	6.04
4	Agree	21.53
5	Strongly agree	69.62

Total number of students participated	: 65	
---------------------------------------	------	--

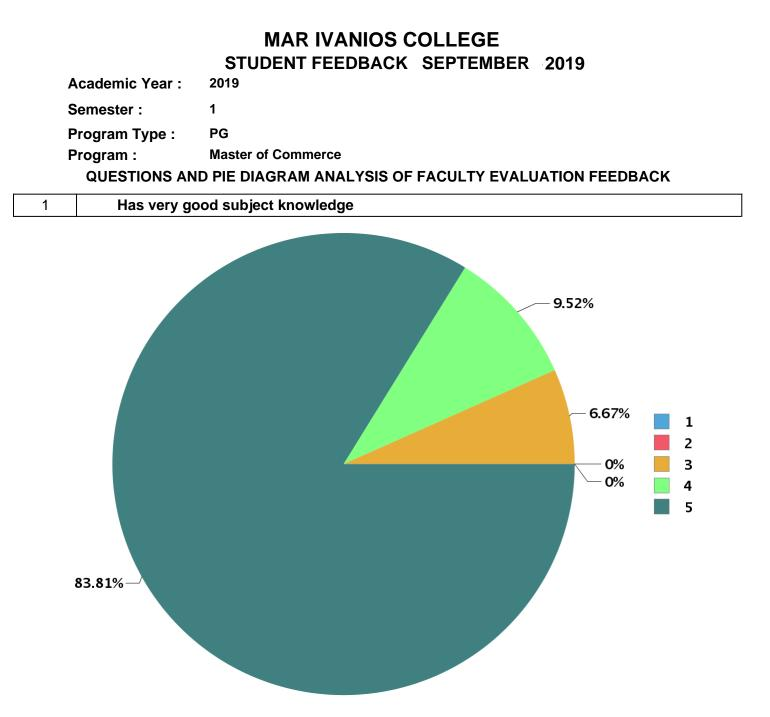






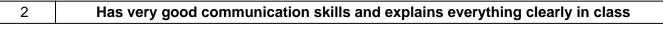
Number Rating	Description	Rating Percentage
1	Strongly disagree	0.60
2	Disagree	0.20
3	Neither agree not disagree	4.83
4	Agree	16.90
5	Strongly agree	77.46

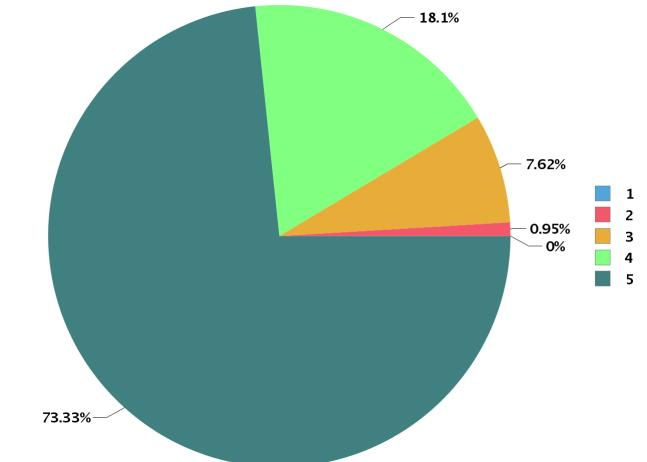
Total number of students participated :	65
---	----



Number Rating	Description	Rating Percentage
1	Strongly disagree	0.00
2	Disagree	0.00
3	Neither agree not disagree	6.67
4	Agree	9.52
5	Strongly agree	83.81
·		
	Total number of students participated :	21




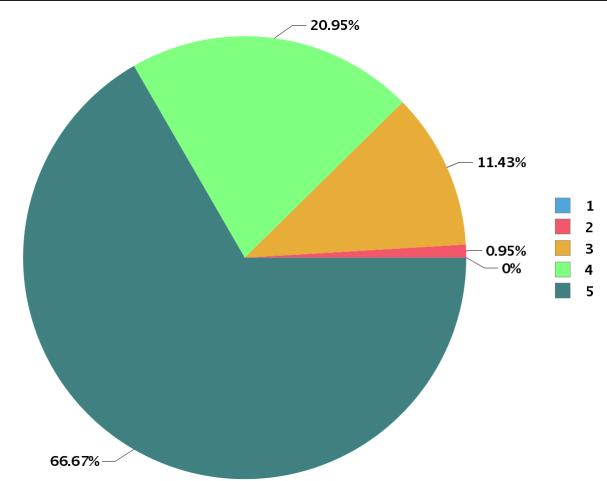




Number Rating	Description	Rating Percentage
1	Strongly disagree	0.00
2	Disagree	0.95
3	Neither agree not disagree	7.62
4	Agree	18.10
5	Strongly agree	73.33

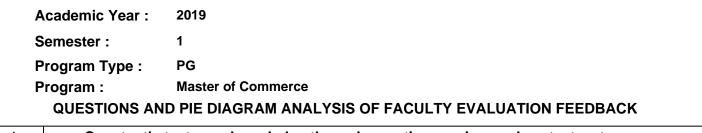
Total number of students participated . 21
--

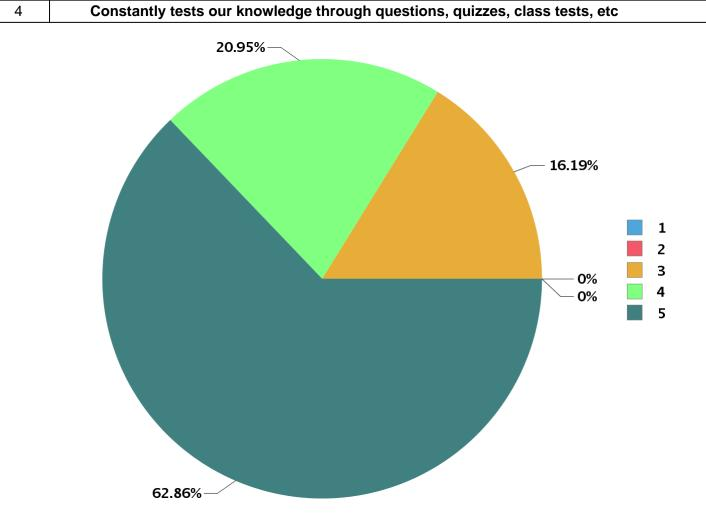




Number Rating	Description	Rating Percentage
1	Strongly disagree	0.00
2	Disagree	0.95
3	Neither agree not disagree	11.43
4	Agree	20.95
5	Strongly agree	66.67

|--|



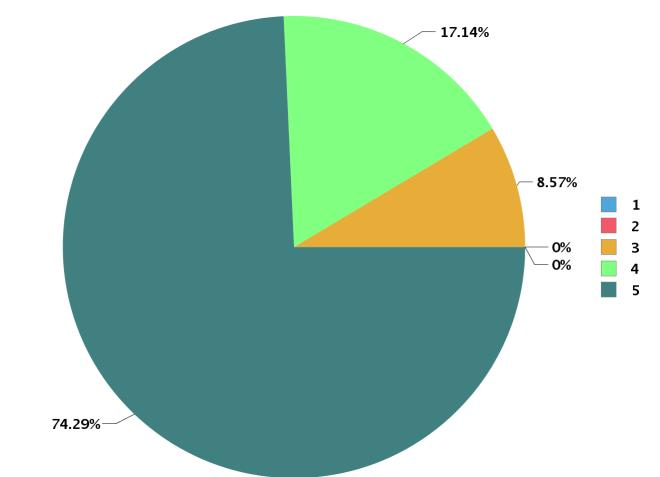


Number Rating	Description	Rating Percentage
1	Strongly disagree	0.00
2	Disagree	0.00
3	Neither agree not disagree	16.19
4	Agree	20.95
5	Strongly agree	62.86

Total number of students participated :	21
---	----






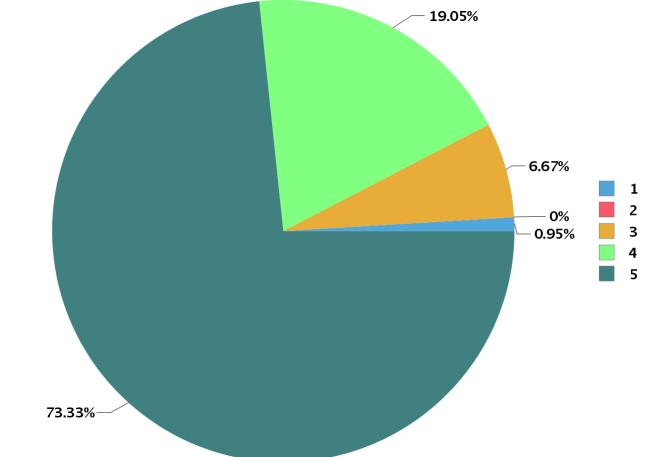


Number Rating	Description	Rating Percentage
1	Strongly disagree	0.00
2	Disagree	0.00
3	Neither agree not disagree	8.57
4	Agree	17.14
5	Strongly agree	74.29

Total number of students participated	
---------------------------------------	--

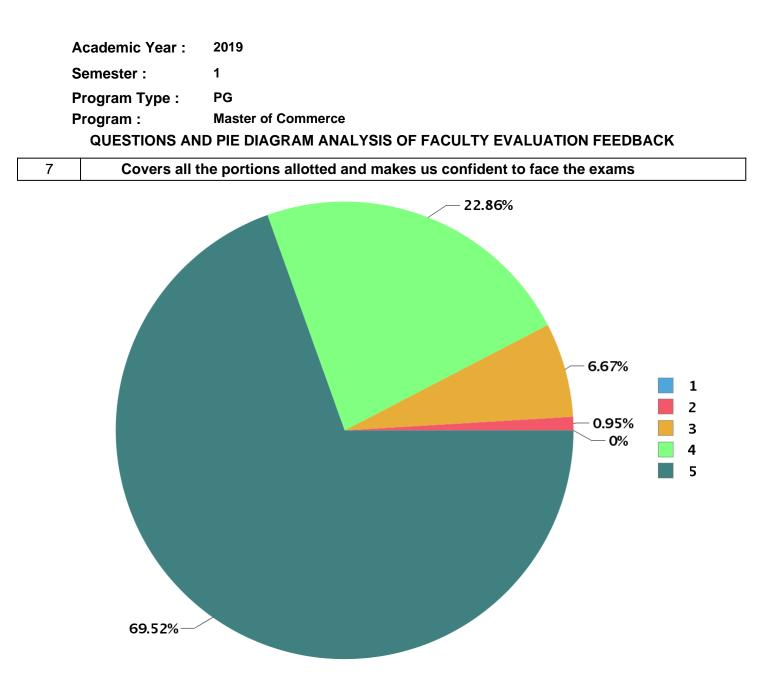






Number Rating	Description	Rating Percentage
1	Strongly disagree	0.95
2	Disagree	0.00
3	Neither agree not disagree	6.67
4	Agree	19.05
5	Strongly agree	73.33

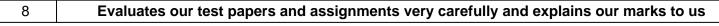
l otal number of students participated : 21

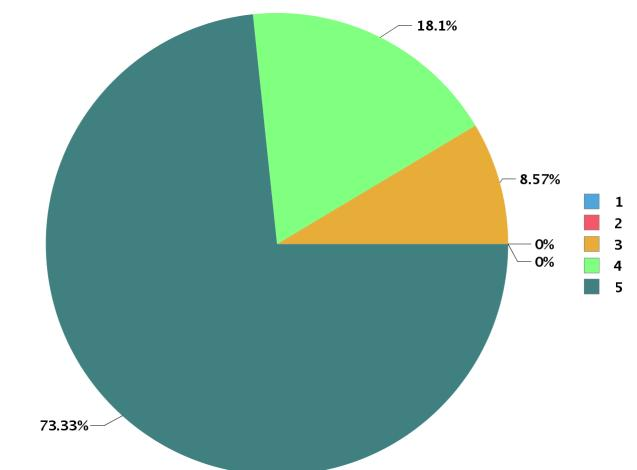


Number Rating	Description	Rating Percentage
1	Strongly disagree	0.00
2	Disagree	0.95
3	Neither agree not disagree	6.67
4	Agree	22.86
5	Strongly agree	69.52

Total number of students participated :



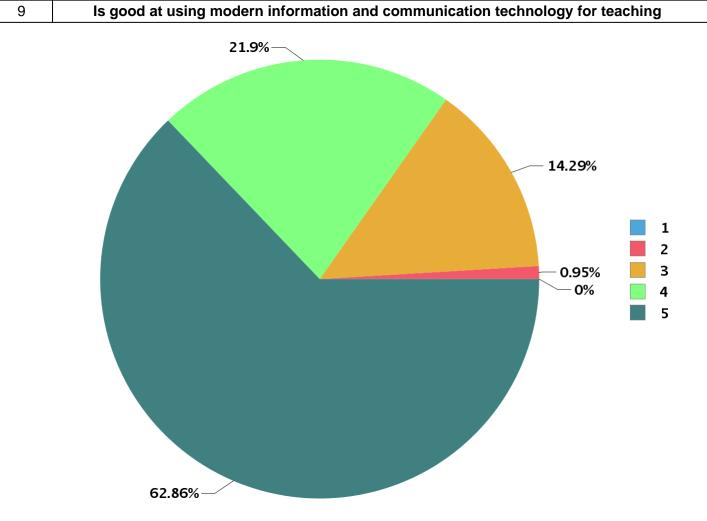




Number Rating	Description	Rating Percentage
1	Strongly disagree	0.00
2	Disagree	0.00
3	Neither agree not disagree	8.57
4	Agree	18.10
5	Strongly agree	73.33

l otal number of students participated : 21

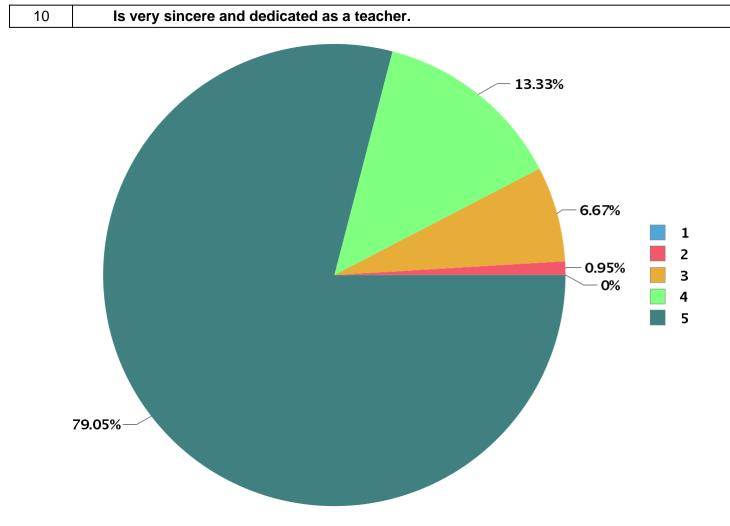




Number Rating	Description	Rating Percentage
1	Strongly disagree	0.00
2	Disagree	0.95
3	Neither agree not disagree	14.29
4	Agree	21.90
5	Strongly agree	62.86

Total number of students participated	: 21
---------------------------------------	------

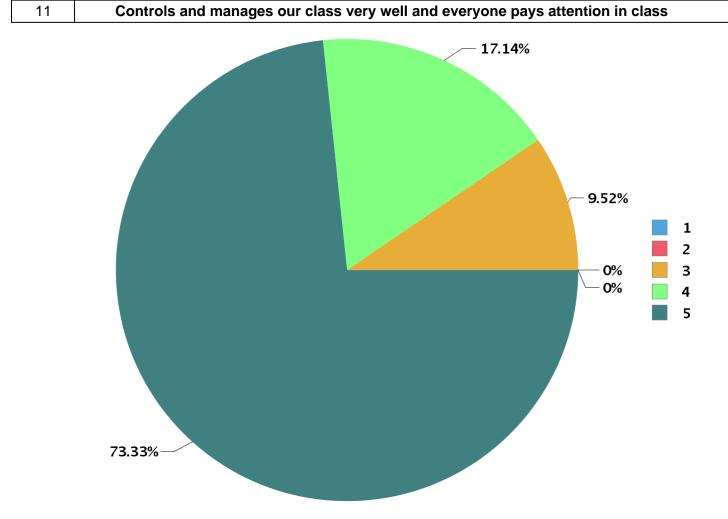
Academic Year :	2019
Semester :	1
Program Type :	PG
Program :	Master of Commerce
QUESTIONS AN	D PIE DIAGRAM ANALYSIS OF FACULTY EVALUATION FEEDBACK



Number Rating	Description	Rating Percentage
1	Strongly disagree	0.00
2	Disagree	0.95
3	Neither agree not disagree	6.67
4	Agree	13.33
5	Strongly agree	79.05
5	Strongly agree	79.05


	Total number of students participated :	21
--	---	----

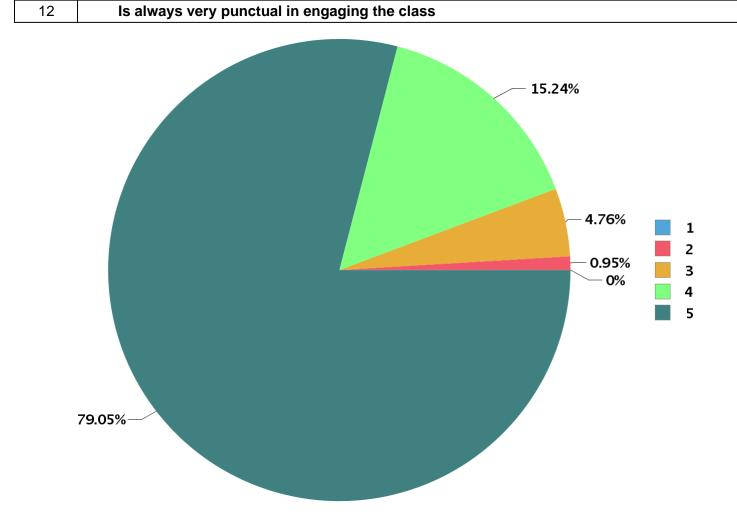




Number Rating	Description	Rating Percentage
1	Strongly disagree	0.00
2	Disagree	0.00
3	Neither agree not disagree	9.52
4	Agree	17.14
5	Strongly agree	73.33

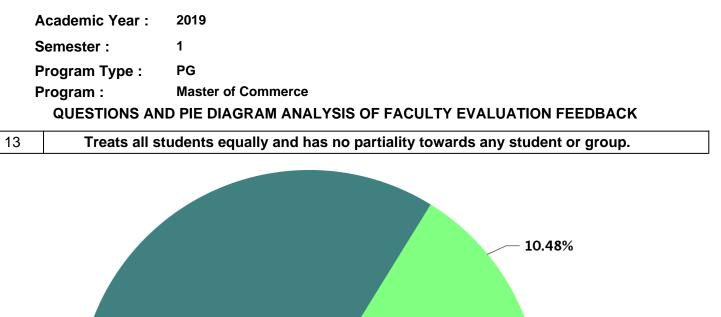
Total number of students participated	: 21	
---------------------------------------	------	--





Number Rating	Description	Rating Percentage
1	Strongly disagree	0.00
2	Disagree	0.95
3	Neither agree not disagree	4.76
4	Agree	15.24
5	Strongly agree	79.05

Total number of students participated :	21	
---	----	--

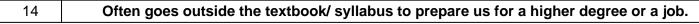


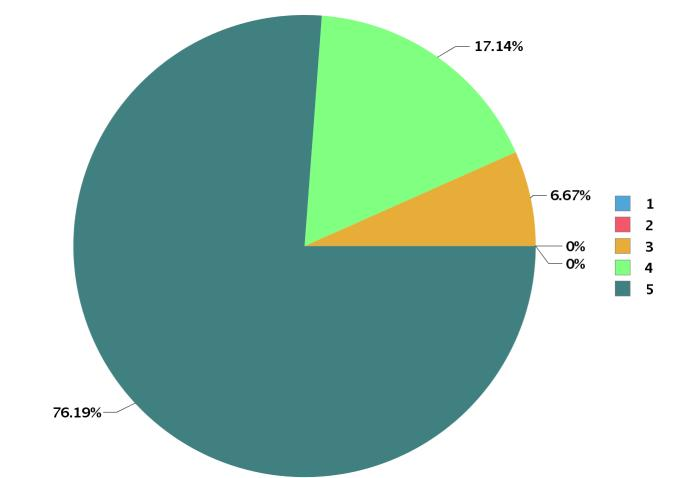


Number Rating	Description	Rating Percentage
1	Strongly disagree	0.00
2	Disagree	0.00
3	Neither agree not disagree	5.71
4	Agree	10.48
5	Strongly agree	83.81

		Total number of students participated :	21
--	--	---	----



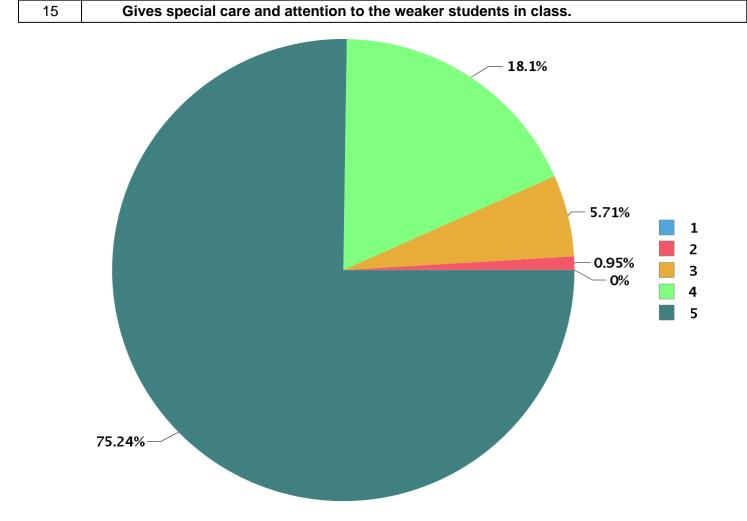




Description	Rating Percentage
Strongly disagree	0.00
Disagree	0.00
Neither agree not disagree	6.67
Agree	17.14
Strongly agree	76.19
•	Strongly disagree Disagree Neither agree not disagree Agree

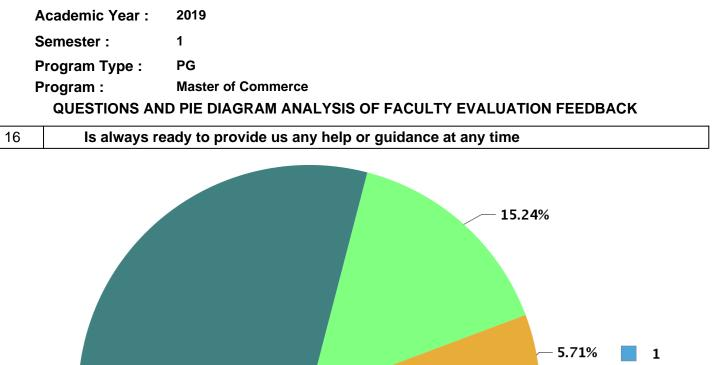
Total number of students participated :	21	
---	----	--





Number Rating	Description	Rating Percentage
1	Strongly disagree	0.00
2	Disagree	0.95
3	Neither agree not disagree	5.71
4	Agree	18.10
5	Strongly agree	75.24


Total number of students participated : 21
--



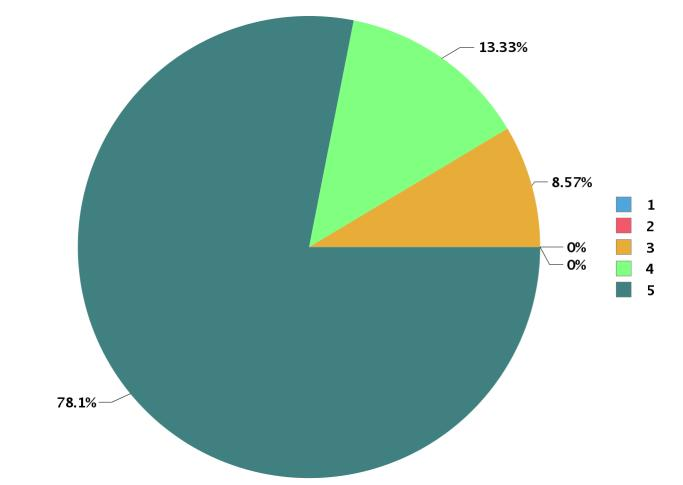


Number Rating	Description	Rating Percentage
1	Strongly disagree	0.00
2	Disagree	0.00
3	Neither agree not disagree	5.71
4	Agree	15.24
5	Strongly agree	79.05

Total number of students participated . 21
--

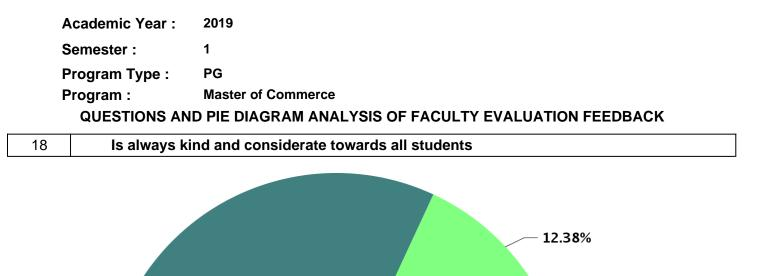






Number Rating	Description	Rating Percentage
1	Strongly disagree	0.00
2	Disagree	0.00
3	Neither agree not disagree	8.57
4	Agree	13.33
5	Strongly agree	78.10

l otal number of students participated : 21



5.71%

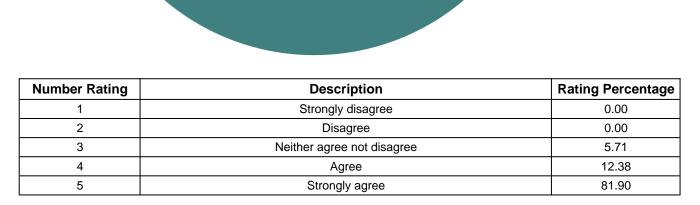
0%

0%

1 2

3

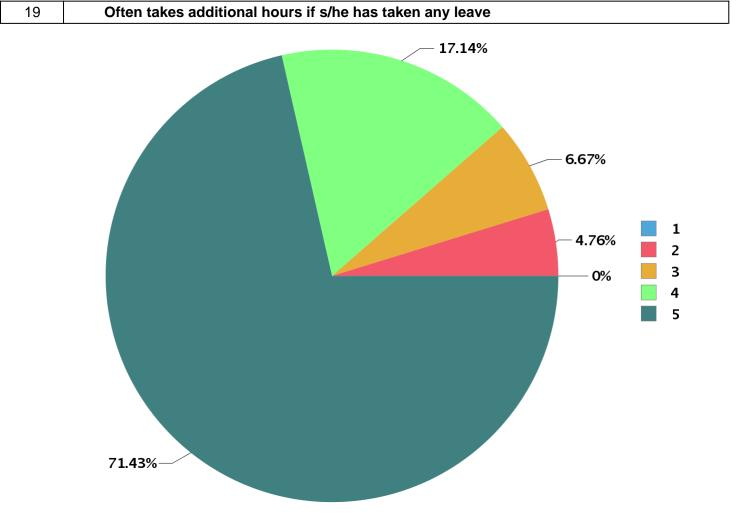
4 5



81.9%

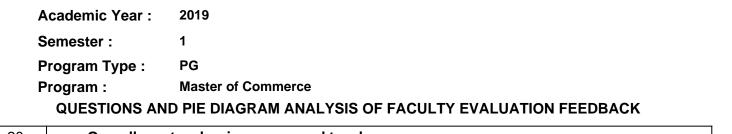
Total number of students participated	: 21
---------------------------------------	------

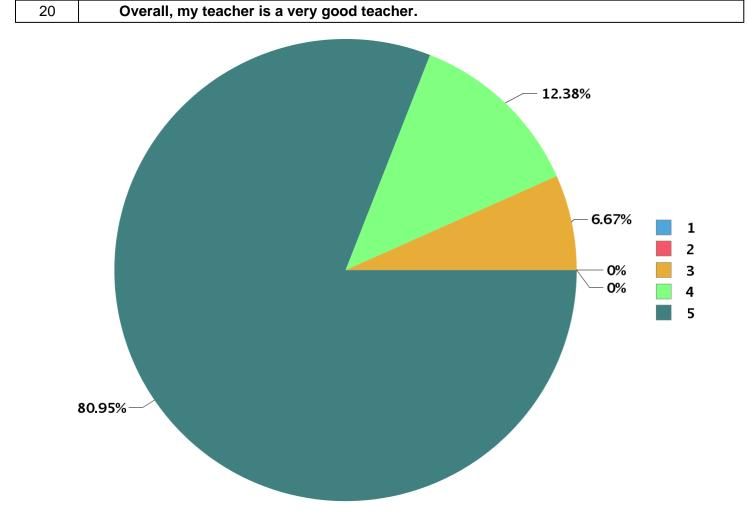




Number Rating	Description	Rating Percentage
1	Strongly disagree	0.00
2	Disagree	4.76
3	Neither agree not disagree	6.67
4	Agree	17.14
5	Strongly agree	71.43

Total number of students participated : 2





Number Rating	Description	Rating Percentage
1	Strongly disagree	0.00
2	Disagree	0.00
3	Neither agree not disagree	6.67
4	Agree	12.38
5	Strongly agree	80.95

Total number of students participated : 21
--